

Journal of Scientific Research and Reports

Volume 29, Issue 12, Page 61-66, 2023; Article no.JSRR.111560 ISSN: 2320-0227

Mapping the Small Onion Value Chain in Tamil Nadu, India

S. Mogana Lavanya ^{a++}, N. Kiruthika ^{b#*}, S. Senthilnathan ^{a†}, V. M. Indumathi ^{a++} and V. Karthick ^{a++}

 ^a Department of Agricultural Economics, Tamil Nadu Agricultural University, Coimbatore, India.
 ^b Department of Agricultural and Rural Management, Tamil Nadu Agricultural University, Coimbatore, India.

Authors' contributions

This work was carried out in collaboration among all authors. All authors read and approved the final manuscript.

Article Information

DOI: 10.9734/JSRR/2023/v29i121820

Open Peer Review History:

This journal follows the Advanced Open Peer Review policy. Identity of the Reviewers, Editor(s) and additional Reviewers, peer review comments, different versions of the manuscript, comments of the editors, etc are available here: https://www.sdiarticle5.com/review-history/111560

Original Research Article

Received: 18/10/2023 Accepted: 25/12/2023 Published: 27/12/2023

ABSTRACT

Onion is an important crop at domestic and international level and growers faced problems in both production and marketing. Value chain analysis is essential to trace the series of activities and actors across small onion value chain and analyse their role and performance. The first step in value chain analysis is to map various actors and their roles. This study was undertaken to map the existing value chain in small onion in Perambalur district. Mapping the value chain practices will help us to understand the existing practices in small onion cultivation in Tamil Nadu. Inputs used in the production such as seedlings, fertilizer, plant protection chemicals were provided to the farmers; the farmer produced the onion and sold to the intermediaries in the value chain. Intermediaries like local traders, commission agents, retailers procured onion from the farmers and transferred to the end consumers.

[†]Associate Professor;

⁺⁺ Assistant Professor;

[#] Professor;

^{*}Corresponding author: E-mail: kiruthika.n@tnau.ac.in;

J. Sci. Res. Rep., vol. 29, no. 12, pp. 61-66, 2023

Keywords: Small onion; value chain; mapping; Tamil Nadu.

1. INTRODUCTION

India is the world's largest producer of many fresh fruits and vegetables with a large and diverse agricultural sector. India is the second largest producer of vegetables next to China. Among the horticultural commodities, onion, tomato and mushroom are reported to be highly export competitive [1].

Onion is one of the important vegetable crops grown in India and it is called as "Queen of Kitchen". In recent years, onions have become one of India's high-value crops with the guickest rate of growth. After the potato, the onion is the most produced vegetable, at 22 million tonnes. Fluctuations in production have been slight, particularly after 2002-03 [2]. India produces both common and small onion viz., Common onion (Allium cepa L. var. cepa), bulbs are large, normally single and plants reproduce through seeds. Multiplier onion or potato onion (Allium cepa var. aggregatum) - producing small bulbs borne in clusters and generally propagated through small bulbs. Mainly used for seasoning curries.

Onion is cultivated almost all over the country. The major onion growing states are Gujarat, Bihar, Haryana, Andhra Pradesh, Karnataka, Madhya Pradesh, Maharashtra, Rajasthan, Tamil Nadu and Uttar Pradesh. However, Andhra Pradesh, Karnataka and Tamil Nadu are the three major multiplier onion (small onion) producing states in India [3].

Small onion constitutes more than three fourth of the state's total onion production. Perambalur district in Tamil Nadu has the highest share (9555 ha) of area in small onion production [4]. The major onion markets are located at Ottanchathiram, Dindigul, Perambalur and Thiruchirapalli in Tamil Nadu. Seasonal Indices for arrivals of small onion are high in the month of March, May and Januarv for Oddanchatram, Paravai and Coimbatore Market respectively (Tamil Selvi et al., In this background, the study has been undertaken to map the value chain practices in fresh small onion across different actors.

2. REVIEW OF LITERATURE

Porter [5] used the term "value chain" to describe a series of value-adding activities. This series consists of primary activities, related directly to

manufacture. sales and distribution. and secondary activities which support primary activities, such as planning, finance, R&D and human resources. According to Kaplinsky and Morris [6] Value Chain Analysis can be used to identify potential sources for a company's economic advantage in its industry. The analysis helped in separating a firm into its major activities in order to understand the behavior of costs, the associated value added, and the existing and potential sources of differentiation. Barkade et [7] studied the Economics of Onion al.. Cultivation and its Marketing pattern in Satara district of Maharashtra. They reported that market intermediaries accrued higher margin by incurring less cost and services whereas the major share of consumers rupees was pocketed by the middlemen. Deepak Shah [8] assessed the relationship of prices of onion at the farm level as well as at wholesale, retail and export level with a view to understand price mechanism involved in the marketing of onion. He identified that the producer's share in consumer's rupee for onion varied from 49 percent to 52 percent in domestic market for various varieties, and this share in export channel varied from 30 percent to 35 percent [9-12].

3. METHODOLOGY

3.1 Study Area

Onion crop is grown extensively in all the districts of Tamil Nadu. Multistage sampling procedure was adopted for the selection of the study area.Perambalur district stood first in area (9555 ha) followed by Namakkal (5694 ha). Thoothukudi (5388) and Thiruchirapalli (5377 ha), districts during the year 2020-21. Hence, Perambalur district was selected based on the highest area under small onion cultivation. In the second step, based on the same criteria the top two blocks in Perambalur district viz., Alathur, and Perambalur were selected. From each block, five panchayat villages were selected; nine onion cultivation farmers randomly were surveyed from each selected village for the study. Totally ninety farmers cultivating small onion,15 local traders, 30 commission agents, 30 wholesalers and 30 retailersin Perambalur district were selected for the study.

3.2 Data

The primary data collection was carried out through personal interview method using well-

structured and pre-tested interview schedules. Two separate interview schedules were prepared for collecting the details from farmers and market intermediaries.

3.3 Value chain analysis

The chain of activities of the small onionhas been mapped by following the porter theory. Core process of small onion value chain, actors in small onion value chain were also mapped. Value chain relationship and linkages were also analyzed.

4. RESULTS AND DISCUSSION

4.1 Mapping the Value Chain

The value chains of the small onion value chain in Perambalur district was mapped and the same was depicted in the Fig. 1. It includes farmers, local traders, commission agents, wholesalers and retailers. Commission agents are intermediaries who entered the chain to link farmers with Wholesalers or retailers.

The Fig. 1 illustrates the key stakeholders in the value chains of the small onion value chain in Perambalur district.

Inputs used in the production such as seedlings, fertilizer, plant protection chemicals were provided by the input suppliers to the farmers; the farmer cultivated the onion and sold to the intermediaries in the value chain. Intermediaries like local traders, commission agents, retailers procured onion from the farmers and transferred to the end consumers.

Commission agents and wholesalers procured the product from local traders. The village trader played a very important role in aggregating the produce from village to the market. Information flows regarding the quality and quantity requirement of the produce was facilitated by wholesaler/ retailer through local traders to farmers.

4.2 Mapping the Core Process of Small Onion Value Chain

The core processes of a value chain distinguished the main occupation of the actors involved in the value chain. In this study the value chain for fresh small onion has been traced out and the same has been given in Fig. 2.

In agricultural value chain apart from the core process several other actors such as small level farmers and laborers were involved in many other processes like grading, transportation etc., It is observed that their part in the value chain were meager and they have less access to overall process.

4.3 Mapping of Actors in Small Onion Value Chain

In many agricultural value chains, especially small and weaker market does not have pure specialization. One actor will take several different roles in the chain.

In small onion value chain, the functions of many wholesalers and commission agents are same and they are also involved in the retailing of the produce. Mapping is to trace out main occupation of actors. In this study mapping was done by identifying the main functions of the actors and presented in Fig. 3.

The Fig. 3 shows the movement of onion and the role of actors in the small onion value chain. The core map can be further subdivided into specific activities that are undertaken by different actors. This would help to find out the gaps, overlapping activities, potential for upgrading activities in the value chain.

Breaking down the core process would help to analyze cost, revenue and margins. Specific activities of input suppliers, farmers, local trader, commission agents, wholesalers, retailers were identified. Hence the value chain was subdivided and the specific activities as presented in in Fig. 4.

The Small onions produced in the Perambalur district were mainly supplied to the Tiruchirapalli, Ottanchattiram and Dindugul markets. Among these, large volume of Small onion was supplied to Thiruchirapalli market due to its accessibility to the study area [13-18].

4.4 Value Chain Relationship, Linkages

The qualitative value chain analysis included the mapping of relationship and trust. Mapping of relationship and trust between actors in small onion is presented in Fig. 5.

Persistent relationship referred to permanent or long term showed market integrity, higher level of trust and their inter dependence. Lavanya et al.; J. Sci. Res. Rep., vol. 29, no. 12, pp. 61-66, 2023; Article no.JSRR.111560

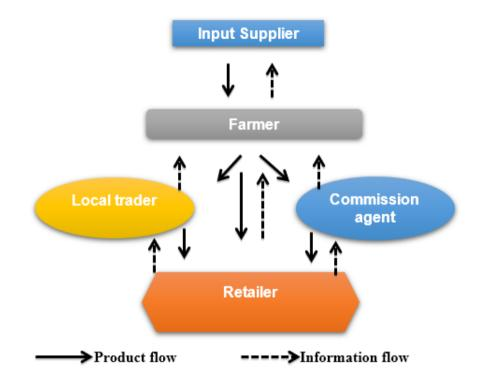


Fig. 1. Small onion value chain in Perambalur district



Fig. 2. Core processes in small onion value chain in Perambalur District

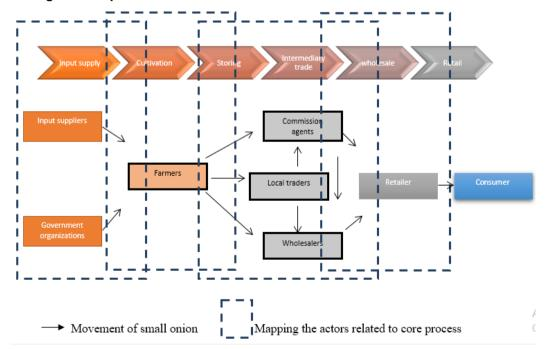
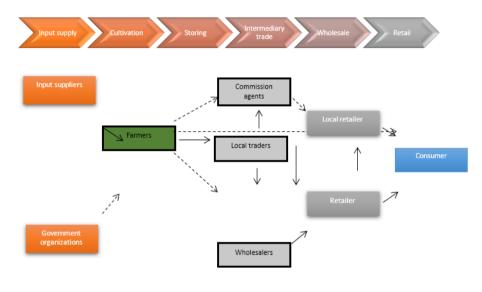


Fig. 3. Map of actors in small onion value chain

Lavanya et al.; J. Sci. Res. Rep., vol. 29, no. 12, pp. 61-66, 2023; Article no.JSRR.111560

		Cultivation	Storing trac	de Wholesale	Retail
	I		I		11
i	1				
	i.	i	i	ii	ii
Input supply & traders	ł	Farmers	Local trader	Wholesalers & Commision agents	Retailers
•Selling of seed material and other inputs		 Cultivation 	 Procurement 	•Grading	Grading
		Harvesting	Transport	 Value addition 	 Value addition
	1	•Storing	Selling	I • Selling	I-Storing
	1	Seed material	Storing	Storing	I-selling
	1			 Packing 	11
				11	11

Fig. 4. Specific activities undertaken by different actors in value chain



Persistent and strong relationship

Spot market and weak relationship

Fig. 5. Map of relationships and trust between value chain actors

5. CONCLUSION

Value chain was identified to understand the product flow and the information flow across the various stakeholders in the small onion value chain. Inputs used in the production such as seedlings, fertilizer, plant protection chemicals were provided to the farmers; the farmer produced the and onion sold to the intermediaries in the value chain. Intermediaries like local traders, commission agents, retailers procured onion from the farmers and transferred to the end consumers. Information flow for the product started from the consumers based on the demand for product in the market and from the retailers to the wholesalers and commission agents. Information flow regarding the demand and preference of end consumer moved from the retailer to the other stakeholders. Commission agents and wholesalers procured the product from local traders. The village merchant played a very important role in aggregating the produce from village to the market. Information flows regarding the quality and quantity requirement of the produce was facilitated by wholesaler/ retailer through local traders to farmers. Core processes in the value chains were identified in the study area. The core processes were input supply, storage, intermediary cultivation, trade. wholesale, retail. The core processes were subdivided and the specific activities are analyzed.

COMPETING INTERESTS

Authors have declared that no competing interests exist.

REFERENCES

- Dastagiri MB. India's Horticultural Export Markets: Growth Rates, Elasticities, Global Supply Chains, and Policies. Modern Economy. 2017;8:847-864. Available:https://doi.org/10.4236/me.2017. 87059
- Saxena R, Chand R. Understanding the recurring onion price crisis: Revelations from production-trade price linkages. Policy Paper No. 33, ICAR-National Institute of Agricultural Economics and Policy Research, New Delhi; 2017.
- 3. National Horticulture Board. Available:nhb.gov.in
- 4. Seasonal and Crop Report 2020-21, Department of Economics and Statistics, Government of Tamil Nadu.
- 5. Porter ME. Value chain analysis, (New Delhi: Prentice-Hall of India private limited). 1985;26:32.
- Kaplinsky, Morris. A study of income, savings and investments in agriculturally progresses areas of Ahmed Nagar," Arthavijnana. 2001;11593:231-281.
- Barakade AJ, Lokhande TN, Todkari GU. Economics of Onion Cultivation and it's Marketing Pattern in Satara District of Maharashtra. BioInfo Publication. 2011; 3(3):110-117.
- Deepak Shah. An empirical assessment of onion value chain in india for domestic and export market", The 9th ASAE International Conference; 2017.
- Abdoulaye Cisse, Alain de Janvry, Elisabeth Sadoulet, Mame Mor Anta Syll, and Carly Trachtman. Understanding Value Chain Structure and Functionality: the domestic onion value chain in Senegal. Selected Paper prepared for presentation at the 2023 Agricultural & Applied Economics Association Annual Meeting, Washington DC; 2023.
- Ambler K, Brauw A, Herskowitz S, Pulido C. Value chain surveys: What do they cover, and how well? International Food Policy Research Institute; 2022b.
- 11. Koye TD, Koye AD, Amsalu ZA, Analysis of technical efficiency of irrigated onion

(*Allium cepa* L.) production in North Gondar Zone of amhara regional state, Ethiopia. Plos One. 2022;17(10), e0275177.

Avaible:https://doi.org/10.1371/journal.pon e.0275177

 Kumar R, Bishnoi DK, Singh A. Constraints in production, marketing and processing of Onion (*Allium Cepa* L.) in Nuh district of Haryana. Economic Affairs. 2020;65(4): 653-657.

DOI: 10.46852/0424-2513.4.2020.23

- Miglani V, Kalamkar S, D Shah. Farmers' participation in contract farming: A Case of White Onion and Chipgrade Potato Cultivation in Selected Provinces of Western India". 30th International Conference of Agricultural Economists, Vancouver; 2018.
- Minten B, Singh K, Sutradhar R. Branding and agricultural value chains in developing countries: Insights from Bihar (India)". Food Policy. 2013;38:23–34.
- 15. Raka Saxena, Ranjit Kumar Paul, Rohit Kumar. Transmission of price shocks and volatility spillovers across major onion markets in India. Agricultural Economics Research Review. 2020;33(1):45-52.
- Ranjit Kumar Paul, Raka Saxena, Shikha Chaurasia, Zeeshan, Simmi Rana. Examining export volatility, structural breaks in price volatility and linkages between domestic and export prices of onion in India. Agricultural Economics Research Review. 2015;28:101-116.
- Tadesse A, Adicha A, Eshibel A, et al. Promotion of improved onion (Nafis Variety) production technology under irrigated condition in Nyangatom District, Low Land Area of South Omo Zone. Research on World Agricultural Economy. 2023;4(4):898.
 Available:http://doi.org/10.36956/rwae.v4id

Available:http://doi.org/10.36956/rwae.v4i4 .898.

 Tamil Selvi C, Mohan Naidu G, Ramana Murthy B, Rajeshwari S. Trend and seasonal variation in arrivals and prices of onion in major markets of Tamil Nadu, Andhra Pradesh J Agril. Sci. 2020;6(2):92-100.

© 2023 Lavanya et al.; This is an Open Access article distributed under the terms of the Creative Commons Attribution License (http://creativecommons.org/licenses/by/4.0), which permits unrestricted use, distribution, and reproduction in any medium, provided the original work is properly cited.

Peer-review history: The peer review history for this paper can be accessed here: https://www.sdiarticle5.com/review-history/111560