

Asian Journal of Research in Zoology

4(4): 1-10, 2021; Article no.AJRIZ.74391 ISSN: 2582-466X

Evaluation of the Efficacy of Some Plant Oil Extracts in the Management of *Tribolium castaneum* (Herbst)

P. O. Ukatu^{1*}, L. J. Agah¹, E. D. Elemi¹, M. Agenyi¹, M. U. Agim³ and V. T. Ebu²

¹Department of Crop Science, University of Calabar, P.M.B, 1115, Calabar, Nigeria. ²Department of Forestry and Wildlife Resources Management, University of Calabar, P.M.B. 1115, Calabar, Nigeria. ³Department of Agric. Education, Federal College of Education, Obudu, P. M. B. 1038, Obudu, Nigeria.

Authors' contributions

This work was carried out in collaboration among all authors. All authors read and approved the final manuscript.

Article Information

DOI: 10.9734/AJRIZ/2021/v4i430119 <u>Editor(s):</u> (1) Dr. Golam Mustafa, Center for Resource Development Studies Ltd., Bangladesh. (2) Dr. George P. Laliotis, Research Institute of Animal Science, Greece. (3) Dr. Layla Omran Elmajdoub, Misurata University, Libya. <u>Reviewers:</u> (1) Safou Tchiama Rodrigue, Université des Sciences et Techniques de Masuku, Gabon. (2) Dan Răzvan Popoviciu, Ovidius" University, Romania. Complete Peer review History: <u>https://www.sdiarticle4.com/review-history/74391</u>

Original Research Article

Received 15 July 2021 Accepted 25 September 2021 Published 25 September 2021

ABSTRACT

Four-way olfactometer was used to evaluate Laboratory repellency activities of Azadirachta indica, Jatropha curcas and Dennitia tripetala oil extracts on Tribolium castaneum at 10µl of each oil. Each arm of the olfactometer served as treatment arm with the 3 arms accommodating the 3 test substances, respectively and the 4th arm as control. Various concentrations (1, 2 and 3% V/V) of the essential oils were evaluated for fumigant and contact toxicity against *T. castaneum* at 8, 16 and 24 hours durations. The results obtained showed that *T. castaneum* spent significantly (p<0.05) more time (min) in the control arm than the 3 arms accommodating the essential oils. Similarly, significantly (p<0.05) more number of entries were made by the insect into the control arm compared with the test arms. The application of the essential oils significantly (p<0.05) caused higher mortality at 8, 16 and 24hrs than the control for both fumigant and contact tests. The mortality of the *T. castaneum* increased with increase in the concentration of the essential oils. The 3% concentrations of the oil extracts significantly caused the highest mortality, 67.23±8.72, 69.22± 18.74 and 79.55±9.29% by *A. indica, D. tripetala* and *J. curcas,* respectively after 24 hours application in fumigant test. The result also indicated that the contact application of *A. indica, D.*

tripetala and *J. curcas* at 3% concentrations resulted in 63.07 ± 6.55 , 70.10 ± 2.51 and $67.4\pm4.06\%$ mortality of *T. castaneum*, respectively. The results suggest that the oil extracts from *A. indica, J. curcas* and *D. tripetala* can be used for effective management of *T. castaneum* infesting stored products.

Keywords: Tribolium castaneum; mortality; Azadirachta indica; Jatropha curcas; Dennitia tripetala.

1. INTRODUCTION

Red flour beetle, *Tribolium casteneum* is one of the most common and economically important secondary stored products insect pests. It is the most significant among about 100 insect species of the family Tenebrionidae (Order: coleopteran) causing huge losses to a wide range of stored food products [1,2,3]. The insect feed on the various stored products such as flour, cereals, legumes, spices, oilseeds, nuts, milled grains, baked products etc. [4,5]. *Tribolium castaneum* is a reddish brown insect with a survival temperature range between 22°C and 40°C but optimum temperature of 35°C and relative humidity of 75% [6].

The insect has been reported to be the most successive of the tenebroinidae due to its fast reproductive rate among other insect pests in addition to the habit of the adult to feed on eggs, larvae and pupae when population explosion and resultant competition occur [7,8,9]. *Tribolium castaneum* is regarded as a secondary colonizer because it develops more easily on broken grain kernels, flour or grains already infested by primary colonisers [10,11].

Adults and larvae of the insect are serious economic pests that cause quantitative and qualitative losses in tropical and subtropical regions [12,13,14,3,15,16].

The annual overall damage caused by *T*. *casteneum* has been estimated to be 10 - 40% of the total worldwide products [1]. The insect have been reported to be one of the most harmful insects of starch products in the world [6]. The infested stored products due to secretion of quinine compounds by *T. castaneum* have been reported to have foul smell and bitter taste [10,17,18,19,2,3,6].

Studies indicated that benzoquinone produced or secreted by *T. castaneum* may have toxic and carcinogenic effects on human and experimental animals [8]. Infestations of grains and stored products by insects promote growth of fungi including those that produce mycotoxins such as aflatoxins and results in contamination of commodities with insect bodies and waste products. Aflatoxins are groups of secondary metabolites and are highly carcinogenic, produces by *A. flavus* and *A. parasiticus* [4,8].

Some of the synthetic chemicals (fumigant or contact) such as phosphine, methylbromide, lindane, malathion etc. are being used for the control of this insect pest [20;13,7,21].

However, some problems associated with the use of such conventional pesticides includes; rapid development of resistance by the targeted insect pests to the chemical, toxicity towards the non-targeted organisms (including humans) and undesirable environmental pollution [11,22,23,24,25,26, 8,27,28,16].

Hence, these problems posed by these conventional insecticides has discouraged the use of synthetic chemicals in the control of insect pests.

However, the continual quest for insecticides of plant origin may likely proffer solution to the malady posed by synthetic chemicals in the management of this stored product insect pests [29,18,30,31,32,33,34,35,36,37].

To address these problems of pest infestation and disease infection occasioned by *T*. *castaneum* on stored products resulting in both qualitative and quantitative losses (foul smell, bitter taste, reduction in weight/volume), there is a need to do more research on *A. indica, J. curcas* and *D. tripetala* that seems very promising as biopesticides for the control of *T. castaneum*.

The objectives of this study is to evaluate the efficacy of these plant extracts (*J. curcas*, *A. indica* and *D. tripetala*) for the management of *T. castaneum*.

2. MATERIALS AND METHODS

Test insect: *Tribolium castaneum* was obtained from the laboratory stock culture in the

Department of Crop Science, University of Calabar, and reared on untreated wheat flour purchased from Akim food stuff market in Calabar, Cross River State, Nigeria. The insect was cultured in transparent containers at room temperature.

After about five weeks of oviposition, the adults were removed by sieving the grains with a sieve of 2mm mesh. One week (7 days) old unsexed *T. castaneum* adult that subsequently emerged were collected from the laboratory colony and used for the experiment.

2.1 Plant Materials Collection and Extraction

Mature seeds of neem, *Azadirachta indica* were obtained from IBB Road, Calabar. While pepper fruit, *Dennitia tripetala* were purchased from Watt Market, Calabar. The location lies within Latitude 4°56'59.99"N and Longitude 8°19'18.00"E.The *Jatropha curcas* seeds were obtained from Ijegu Yala, Cross River State, Nigeria. It lies within Latitude 06° 28' 13"N and Longitude 8°34'29"E.

The plant materials were air dried on the shade for 3 days and 50g of the dried portion of each plant materials were grounded and used for oil extraction. The essential oil of each plant was extracted by soxhlet method. Fifty grams (50 g) of each plant powder weight into 500ml round bottom flask and 50ml of n - hexane added, the mixture was then heated, pure plant oil was obtained by evaporating the extracting solvent in a water bath at 80°C.

2.2 Laboratory Repellence Bioassay

Behavioral bioassay were performed in a fourarmed olfactometer modified after Pettersson [38]. The olfactometer consisted of three layers of 6mm thick transparent perspex screwed together purchased from Rothamsted research, Harpenda, UK. Single bioassays were conducted and each was run for 10 minutes using a stop watch and the bioassay was replicated 10 times using a fresh insect and stimulus source in olfactometer. The first bioassay involved a control experiment in which all the 4 arms of the olfactometer contained 10µl of solvent (hexane) loaded on clear filter paper discs. This was followed by the repellence bioassay in which the three arms of the olfactometer contained the test compound (each essential oil serve as odour source) while the remaining one arm served as control and contained the solvent (hexane). Each of the test arms had $10\mu I$ of one the essential oils as odour source.

2.3 Fumigant Toxicity

Solutions of each of the essential oils (A. indica, J curcas and D. tripetala) were prepared separately at 1, 2 and 3% of the oils respectively by distributing each essential oil at 0.2, 0.4 and 0.6ml in 20ml of n - hexane respectively and each applied to a filter paper strip for fumigant test. The treated filter paper stripe were allowed to dry for 3 minutes and placed against the wall of the 100ml flat bottom glass flask. Twenty T. castaneun were exposed to the treated paper strip and the bottle was sealed with screw caps. Hexane was used as a control and the treatments replicated three times. Adults were considered dead if appendages did not move when probed with a camel hair brush. The treatments (10) were arranged in completely randomized design and replicated 3 times.

2.4 Contact Toxicity

The contact toxicity of the essential oils against T. castaneum was evaluated using topical application. Three concentrations of the plant essential oils (1, 2 and 3%) were obtained by diluting each essential oil at 0.2, 0.4 and 0.6µl in 20ml of n - hexane respectively. Twenty adult insects were placed in a petri dish containing NO 1 whatman filter paper and treated with 1ul of each plant essential oils at the dorsal region of the insect. Adult (7 day old) insects treated with 1µl n – hexane served as control treatment. Both essential oil treated and control treatment were transferred to petri dishes on artificial diet and kept in the behavior room at room temperature. In each petri dish, 20g of wheat flour was added as food source for the insects. The experiment constituted 10 treatments replicated 3 times and arranged in Complete Randomized Design (CRD). An insect was considered dead when appendages do not move when probed with a camel hair brush [10].

2.5 Data Collection and Analysis

A computer program-for collecting and analyzing behavioral data with the four armed olfactometer (OLFA program) was used to collect repellency data. The data recorded included; time spent by the beetle in the different arms of the olfactometer and the number of visits made into each arms. The data obtained were subjected to one – way analysis of variance using Genstat 8.1 version software and means separated using Turkey's test at 5% probability level. Similarly, data obtained from fumigant action and contact toxicity of the experiment were transformed using arc sine transformation method before being subjected to analysis of variance. Means were separated using Duncan's multiple range test at 5% probability level.

3. RESULTS

3.1 Repellent Effects of Essential Oils against *Tribolium castaneum* in a Four-armed Olfactometer

The result of the time spent in the various arms of the olfactometer by T. castaneum is showed in Fig. 1. The result indicated significant (p<0.05) difference in time spent by T. castaneum at the arms of the olfactometer. The result further revealed that T. castaneum spent significantly (p<0.05) more time in the control arm (with hexane) than the other three arms treated with plant oil extracts. T. castaneum spent significantly (p<0.05) longer time in the arm of the olfactometer treated with A. indica oil extracts than the arm treated with D. tripetala but statistically (p<0.05) spent the same time in the arm treated with J. curcas oil extract. The duration spent in the olfactometer by T. castaneum in the arms treated with D. tripetala and J. curcas was also statistically (p>0.05) the same.

The result of the number of the entries made by *T. castaneum* into various arms of the olfactometer is shown in Fig. 2. The analysis revealed significant difference (p<0.05) in the number of entries made by *T. castaneum* into the arms of the olfactometer. Significantly (p<0.05) more number of entries were made by *T. castaneum* into the control arm (with hexane) than that into the test arms (arms treated with *D. tripetala, J. curcas* and *A. indica* oil). *Tribolium castaneum* statistically (p>0.05) made equal number of entries into the arms treated with *D. tripetala, J. curcas*, and *A. indica* oil extracts.

3.2 Fumigant Actions of Essential Oils against *Tribolium castaneum*

The result of the fumigant toxicity of essential oils on *T. castaneum* is shown in Fig. 3. The result indicated that at 8, 16 and 24 hours after the application of the various concentrations of the essential oils, there was a significantly (p<0.05) higher mortality of *T. castaneum* than the control used except the use of 1% concentration of the essential oils at 8 hours after application. At 8 hours after the application of 1% concentration of the essential oils, the same rate of mortality of *T. castaneum* was experienced when compared with the control except 1% concentration of *D. tripetala* that caused significantly (p<0.05) higher mortality of *T. castaneum* than the control. The application of 2% concentrations of essential oils

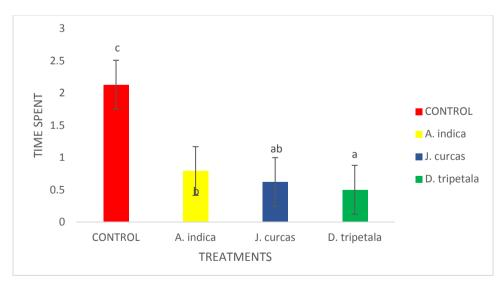


Fig. 1. Bioactivity of essential oils on the time spent by *Tribolium castaneum* in the arms of the olfactometer.

NOTE: Means capped with the same letter (s) Within the same week are not significantly (p>0.05) different from each other according to Duncan's New Multiple Range Test (DNMRT). HAP= Hours after application.

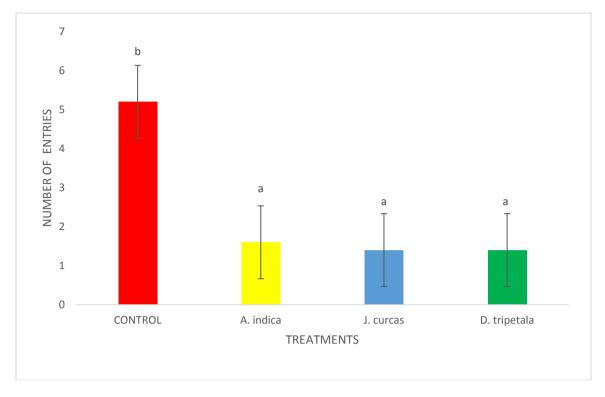


Fig. 2. Bioactivity of essential oils on the number of entries made by *Tribolium castaneum* into the arms of the olfactometer

NOTE: Means capped with the same letter (s) within the same week are not significantly (p>0.05) different from each other according to Duncan's New Multiple Range Test (DNMRT). HAP= Hours after application.

caused significantly (p<0.05) higher mortality than 1% concentration and control after 8 hours of application except the application of 1% *D. tripetala*. The application of 3% of *J. curcas* and *D. tripetala* essential oils caused *T. castaneum* mortality that was significantly (p<0.05) higher than any rate of application except, the use of 3% *A. indica* and 2% *J. curcas* oils.

Furthermore, the mortality of *T. castaneum*, 8 hours after the application of 2% concentration of *D. tripetala*, *A. indica*, *J. curca*s and 3% concentration of *A. indica* remains the same.

At 16 and 24 hours after the application of 3% concentrations of the three essential oils caused significantly (p<0.05) the highest mortality of *T. castaneum* in the experiment which were statistically (p>0.05) the same with each other.

Similarly, the application of 2% concentration of the oil extracts at both duration (16 hours and 24 hours) significantly (p<0.05) caused higher mortality of *T. castaneum* than the application at

any other rate used except 1% of *J. curcas* that caused statistically (p<0.05) the same mortality rate at 16 hours after application with that of 2 % *D. tripetala*. Furthermore, 1% concentrations of all the oil extracts resulted in higher mortality of *T. castaneum* than that of the control.

3.3 Contact Effect of Essential Oils on *Tribolium castaneum* under Durations of Application

The result of the contact toxicity of essential oils against *T. castaneum* is presented in Fig. 4. The analysis showed that significant difference (p<0.05) existed among treatments in all the duration of exposure. The application of the 3% concentration of the essential oils (*A. indica, J. curcas* and *D. tripetala*) had significantly (p<0.05) the highest mortality rate in all the durations of application. The application of 2% concentration of the essential oils significantly (p<0.05) had higher mortality than that of 1% concentration of the oils and control. The control treatment had significantly (p<0.05) the least mortality rate across all the durations of application.

Ukatu et al.; AJRIZ, 4(4): 1-10, 2021; Article no.AJRIZ.74391

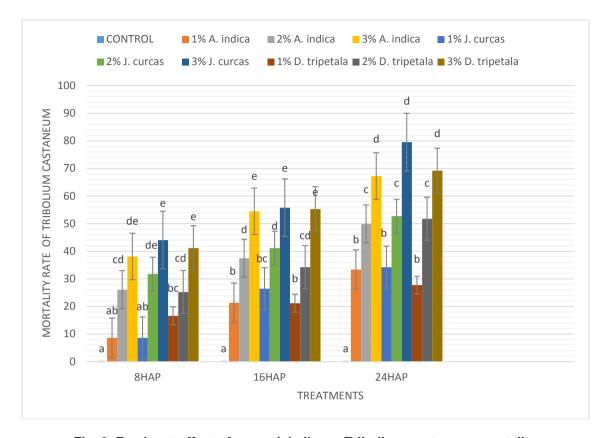


Fig. 3. Fumigant effect of essential oils on Tribolium castaneum mortality NOTE: Means capped with the same letter (s) within the same week are not significantly (p>0.05) different from each other according to Duncan's New Multiple Range Test (DNMRT). HAP= Hours after application.

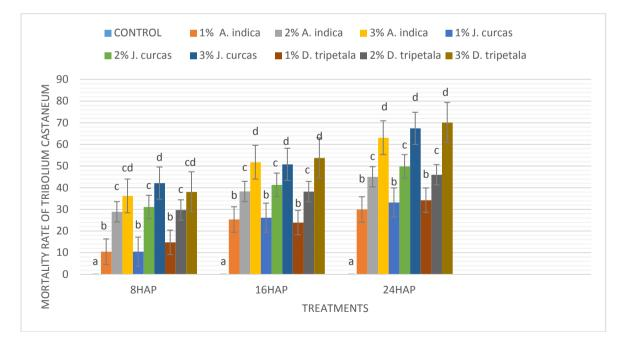


Fig. 4. Contact effect of essential oils on *Tribolium castaneum* **mortality** NOTE: Means capped with the same letter (s) within the same week are not significantly (p>0.05) different from each other according to Duncan's New Multiple Range Test (DNMRT). HAP= Hours after application.

4. DISCUSSION

The result of the study revealed that A. indica, J. curcas and D. tripetala oils are repellent to T. casteneum. These essential oils significantly reduced the time spent and number of entries made by T. castaneum into the oil-treated arms of the olfactometer than the control arm. This observation is in support of the findings of Parvin et al., [39]; Ukeh and Umoetok, [10]; Ahmad et al., [40] & Malekpour et al., [2]; Teke and Mutlu, [41]; that took responsibility for the repellency of the essential oils owing to the chemical composition of the oil impacting strong odour on the insect thereby driving them from the odour source. The results of the effects of fumigants and contact toxicity revealed greater mortality associated with fumigant and contact actions of various essential oils applied on T. castaneum. Increase in the concentration of the essential oils resulted in significantly higher mortality of the insect in all durations of the experiment. This observed action of the essential oil could be due to their ability to act easily in vapour phase and as such gaining access with each into the internal organs of insects. It could also be in line with the position of the scholars that states essential oils to be rich in volatiles and other metabolites which are protective substances against T. castaneum [42,40,39,17, 11,43,3,6].

Similarly, Ukeh et al. [11] also posited that since act essential oil by inhibiting insect acetylcholinesterase and this ultimately blocking applving the nerve function. higher concentrations of essential oil ultimately results in higher mortality of insects thereby bringing about less damage to stored produce and maintaining high purity state of our products devoid of significant contamination.

5. CONCLUSION

Significant differences were noted in the repellence property of the essential oils against T. castaneum and as such A. indica, J. curcas and D. tripetala could be regarded as repellants against the insects. Based on the result obtained from this experiment, it could be infer that the three essential oils significantly caused higher mortality of T. castaneum associated with fumigant and contact toxicity. The 3% concentration of the three essential oils gave the highest mortality of T. castaneum. Therefore, these three plant oil extracts could serve as great protectant against our stored products.

DISCLAIMER

The products used for this research are commonly and predominantly use products in our area of research and country. There is absolutely no conflict of interest between the authors and producers of the products because we do not intend to use these products as an avenue for any litigation but for the advancement of knowledge. Also, the research was not funded by the producing company rather it was funded by personal efforts of the authors.

COMPETING INTERESTS

Authors have declared that no competing interests exist.

REFERENCES

- 1. Phankaen Y, Manaprasertak A, Pluempanupat W, Koul P, Kainoh Y, Bullagnapoti V. Toxicity and repellent action of *Coffea arabica* against *Tribulium castaneum* (Herbal) Adults under Laboratory conditions. Journal of Stored Products Research. 2017;71(2017):112– 118.
- 2. Malekpour R, Rafter MA, Daglish GJ, Gimme WH. The Movement abilities and resource location behavior of *Tribolium casteneum*: Phosphine and its genetic influences Journal of Pest Sceinces. 2018; 91:739-749.
- Upadhyay N, Dividedy AK, Kumar M, Prakash B, Dubey NK. Essential oils as eco-friendly alternatives to synthetic pesticides for the control of *Tribolium castaneum* (Herbat) (Coleopteran; Tenebrionidae). Journal of Essential Oil Bearing Plants; 2018. Available:https://doi.org/10.1080/0772060x .2018.1459875.
- 4. Atwell WA, Finmie S. Wheat flour, 2nd edition American Association of Cereal Chemist, St. Paul (MN); 2016.
- 5. Kashem AS, Awadalla SS, Zayed GMM, Maggi F, Benelli G. *Pimpinella anisum* essential oil nanoemulsions against *Tribolium castaneum* – insecticidal activity and mode of action. Environmental Science Pollution Research. 2018;25: 18802–18812.
- Upadhyay N, Singh VK, Divivedy AK, Das S, Chaudhad AK, Dubey NK. Assessment of *Mellissa officinalis* L. essential oil as an eco-friendly approach against biodeteri-

oration of wheat flour caused by *Tribolium castaneun*. Herbst. Environmental Science and Pollution Research; 2019. Available:http://doi.org/10.1007/s1156-019-

04688-z on the 30th of August, 2020.

7. Gautam SG, Opit GP, Hosoda E. adult and Phosphine resistance in immature life stages of Tribolium castaneum (Coleoptera; Tenebrionidae) and Plodia interpunctella (Lepidoptera: pyralidae) in populations California. Journal of Economic Entomology. 2016;1-9

DOI: 10:1093/jee/tow221.

- El–Desouky TA, Elbadawy SS, Hussain HB. It, Hassan NA. Impact of Insect Densities *Tribolium castaneum* on the Benzoquinous secretions and aflatoxins levels in wheat flour during storage periods. The Open Biotechnology Journal. 2018;12:104–111.
- 9. Maroufpoor M, Ebadollahi A, Ullah MS. Impact off wheat flour varieties on the life history and demographic parameters of red flour beetle, *Tribolium castaneum* Herbst. International Journal of Pest Management; 2018.

Accessed on the 15th of June, 2021 Available:http://tandfonline.com/loi/Hpm20.

- Ukeh DA, Umoetok SBA. Repellent effect of five monoterpenoids odour against *Tribolium castaneum* (Herbs) and Rhyzopertha dominica (F) in Calabar, Nigeria. Crop Protection. 2011;30:1351-1355.
- Ukeh DA, Oku EE, Udo IA, Nta AI, Ukeh J. Insecticidal effect of fruit extract from *Xylopia aethiopica* and *Dennitia tripetata* (Annoaceal) against *Sitphilus oryzae* (Coleoptera; Curculionidae). Chilean Journal of Agricultural Research. 2012; 72(2):195-200
- 12. Mobki M, Safavi SA, Safaralizadeh MH, Panahi O. Toxicity and repellency of garlic (*Allium sativum* L.) extracts grown in Iran against *Tribolium castaneum* (Herbst) larvae and adults. Archives of Phytopathology and Plant Protection. 2014; 47(1):59-68.
- 13. Chen Ζ, Schlipalius D, Opit G, Subramanyam B, Phillips TW. Diagnostic molecular markers for phosphine resistance in U.S. population of Tribolium castaneum and Rhyzopertha dominica. PLOS ONE. 2015;10(3):E121343. DOI: 10.1371/journal.pone.0121343

- 14. Guru-Pirasanna-Pandi G. Adak T. Gowda B. Patil N. Annamalai M. Jena M. Toxicological effect of underutilized plant. Cleistanthus collinus leaf extracts against two major stored grain pests, the rice weevil. Sitophilus oryzae and red flour beetle. Tribolium castaneum. Ecotoxicology and Environmental Safety. 2018;154:92-99.
- 15. Arthur FH, Starkus LA, Gerken AR, Campbell JF, Mckay T. Growth and development of *Tribolium castaneum* (Herbst) on rice flour and brown rice as affected by time and temperature. Journal of Store Products Research. 2019;83:73-77.
- 16. Ukatu PO, Agenyi M, Agim M, Nandi JA, Agube EI. Repellent effect of oil extracts on *Bemisia tabaci* (Gennadius). Journal of Research in Environmental and Earth Sciences. 2021;7(8):10-14.
- Pugazhvendan SR, Ross PR, Elumalai K. Insecticidal and repellant activities of plant oil against stored grain pest. *Tribolium castaneum* (Herbst) (coleopteran: Tenebrionidae). Asian Pacific Journal of Tropical Disease. 2012;1:412–415.
- Sagheer M, Malik M, Farham M, Khan FZA, Rahman A. Repellant effects of selected medicinal plants extracts against rust-red flour beetle, *Tribolium castaneum* (coloeptera: Tenebrionidae) Journal of Entomoloy and Zoological Studies. 2014; 2(3):107-110.
- Campolo O, Givati G, Russo A, Palmeri V, Zappala L. Essential oils in stored product insect pest control. Journal of Food Quality. 2018;1–18.
- 20. Awan DA, Saleem MA, Nadeem MS, Slakoom AR. Toxicological and biochemical studies on spinosad and synergism with piperonyl butoxide in susceptible and resistant strains of *Tribulium castaneum*. Pakistan Journal of Zoology. 2012;44:649–662.
- 21. Kutluer F, Kocabas M, Erisir M, Benzer F. Effect of organophosphate insecticide chlorpyrifos exposure on oxidative stress and quality of *Salmo corulensis* Spematozoa. Toxin Revelation. 2019;38: 71–76.
- 22. Zhou C, Li X. Cytotoxicity of Chlorphyrifos to human liver hepato-cellular carcinoma cells; effects on mitochondrial membrane potential and intracellular free Ca²⁺. Toxin Revolution. 2018;37:259-268.

- Boukouvala MC, Kavallieratos NG, Athanassion CG, Hadjiarapoglou LP. Biological activity of two new pyrole derivatives against stored – product species: influence of temperature and relative humidity. Bulletin of Entomological Research. 2016a;106:446–456.
- 24. Boukouvala MC, Kavallieratos NG, Athanassion CG, Hadjiarapoglou LP. Insecticidal effect of two novel pyrole derivatives against two major stored product insect species, Crop Protection. 2016b;84:1–7.
- 25. Boukouvala MC, Kavallieratos NG, Athanassion CG, Hadjiarapoglou LP. Laboratory evaluation of five novel pyrole derivatives as grain protectants against Tribolium confusion and *Ephesia kuckniella* larva. Journal of Pesticides Science. 2017;90:569–585.
- 26. Benelli G, Pavala R, Giordani C, Lasettari L, Curzi G, Cappellacci L, Petrelli R, Maggi F. Acute and sub-lethal toxicity of eight essential oils of commercial interest against the *Filariasis mosquito Culex quinqufasciatus* and the housefly, *Musca domestica* Indian Crop Production. 2018; 112:668–680.
- Pavela R, Maggi F, Cianfaghlione K, Bruno M, Benelli G. Lavicidal activities of essential oils of five *Apiaceae taxa* and some of their main constituents against *Culex quinquefasciatus*. Chemical Biodiversity. 2018;15:e1700382.
- Saad MMG, El-Deeb DA, Abdelgaleil SAM. Insecticidal Potential and repellent and biochemical effects of Phenylpropernes and Monoterpenes on the red flour beetle, *Tribolium castaneum* Herbst. Environmental Science and Pollution Research; 2019. Available:https//doi.org/10.1007/s111356 – 019 – 04151 – z
- Pant M, Dubey S, Patanjali PK, Naik SN, 29. Insecticidal Sharma S. activitv of encalyptus oil nano emulsion with Karanja and Jatropha filtrates. aqueous International **Biodeterioration** and Biodegradation. 2014;91:119-127.
- Onoja OJ. Efficacy of selected plant extracts against *Tribolium castaneum* Herbst in stored groundnut (*Arachis hypogeal*). African Journal of Plant Science. 2015;9(2):90–96.
- 31. Peixoto MG, Bacci L, Blank AF, Araujo APA, Alves PB, Silva JHS, Santos AAM, Oleiveira AP, Da Costa AS, Arrigoni–

Black MF. Toxicity and repellency of essential oils of *Lippia alba Chemotypes* and their major monoterpenes stored grain insects. Industrial Crop Production. 2015; 71:31-36.

- 32. You CX, Zhang WJ, Lino SS, Wang CF, Yang K, Liaang JY, Wnag Y, Geng ZF, Du SS, Deng ZW. Chemical composition of essential oils extracted from *Six muraya* species and their repellent activity against *Triblium castaneum* Industrial Crop Production. 2015;76:681–687.
- Abdelgaleil SAM, Mohammed MIE, Shawir MS, Abou–Taleb HK. Insecticidal and biochemical effects of essential oils on the rice weevil, *Sitophilus oryzae*, L. (Coleoptera; curculionidae). Journal of Pesticides Science. 2016;89:219–229.
- 34. Pavela R, Benelli G. Essential oils as ecofriendly biopesticides? Challenges & Constraints. Trends in Plant Sciences. 2016;21:1000–1007.
- 35. Benelli G, Pavela R, Maggi F, Petrelli R, Micotelli M. Commentary: Making green pesticides greener? The Potential of plant Products for nanosynthesis and pest control. Journal of Chest Science. 2017; 28:3–10.
- Girardi NS, Garcia D, Passone MA, Nesci A, Etcheverny M. Microencapsulation of Lippia turbinate essential oil and its impact on peanut seed quality preservation. International Biodetetrioration and Biodegradation. 2017;116:227-233.
- Janaki S, Zandi–Soliani Ni, Ramezani L, Szunny A. Chemical composition and insecticidal efficacy of *Cyperus rotundus* essential oil against three stored product pests. International Biodeterioration and Biodegradation. 2018;133:93–98.
- Pettersson J. An aphid sex attractant I. Biological studies. Entomology Scandinavia. 1970;1:63-73.
- Parvin S, Zeng XN, Islam Md. T. Bioactivity of Indonesian Mahogany, *Toona sureni* (Blume) (Meliaceae), against the red flour beetle, *Tribolium casteneum* (Coleopteria; Tenebrionidae). *Revista brasileira* de Entomologia. 2012;56(3):352–358.
- 40. Ahmad F, Daglish GI, Ridley A, Walter GH. Responses of *Tribolium casterneum* to olfactory cues from cotton seeds, the fungi associated with cotton seeds and cereals. Entomologia Experimentalis et Applicata. 2012;145:272–281.
- 41. Teke MA, Mutlu L. Insecticidal and behavioral effects of some plant essential

Ukatu et al.; AJRIZ, 4(4): 1-10, 2021; Article no.AJRIZ.74391

oils against *Sitophilus granarius* L. and *Tribolium castaneum* (Herbst). Journal of Plant Diseases and Protection; 2020. DOI:http://doi.org/10.1007/s41348 – 020 – 00377 – z.

- 42. Sagheer M, Hassan M, Latif MA, Ighal J. Evaluation of some indigenous medical plants as a source of toxicant repellent and growth inhibitors against *Tribolium castaneum* (coleoptera; tenibrionidae) Pakinstan Entomologist. 2011;33:87-91.
- 43. Senfi F, Sagaralizadeh MH, Safavi SA, Amamideh S. Fumigant toxicity of Laurus nobilis and *Myrtus communis* essential oils on larvae and adults of the red flour beetle, *Tribolium castaneum* Herbst (coleopteran; tenebrionidae). Archives of Phytopathology and Plant Protection; 2013.

Available:http://www.tandfonline.com/loi/ga pp20 on the 14th of March, 2020.

© 2021 Ukatu et al.; This is an Open Access article distributed under the terms of the Creative Commons Attribution License (http://creativecommons.org/licenses/by/4.0), which permits unrestricted use, distribution, and reproduction in any medium, provided the original work is properly cited.

Peer-review history: The peer review history for this paper can be accessed here: https://www.sdiarticle4.com/review-history/74391